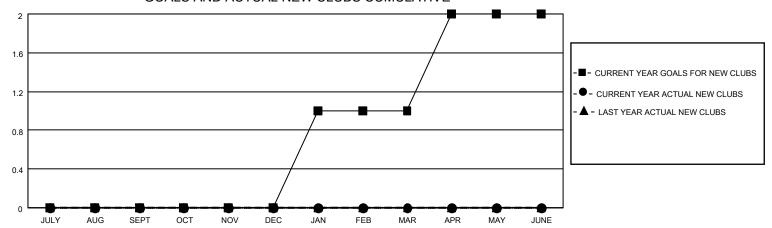
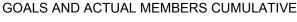
MONTHLY MEMBERSHIP PROGRESS REPORT

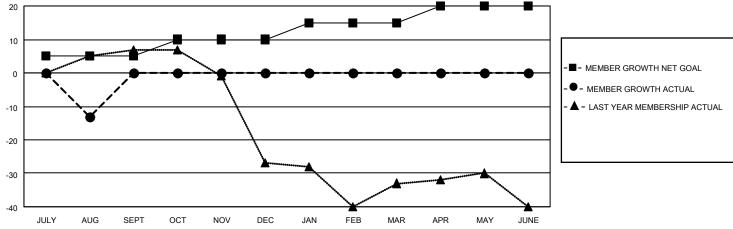
LOCATION ILLINOIS District 1 D Results as of: 8/31/2022

Clubs RESULTS FOR 2022-2023				Members RESULTS FOR 2022-2023			
JULY/AUG/SEPT	0	0	1	JULY/AUG/SEPT	5	20	28
OCT/NOV/DEC	0	0	0	OCT/NOV/DEC	5	0	0
JAN/FEB/MAR	1	0	0	JAN/FEB/MAR	5	0	0
APR/MAY/JUNE	1	0	0	APR/MAY/JUNE	5	0	0

GOALS AND ACTUAL NEW CLUBS CUMULATIVE







DROPPED CLUBS: 1		7 CLUBS OF 49 ADDED 1 OR MORE NEW MEMBERS	GENDER DISTRIBUTION		
		WORLE NEW MEMBERS	MALE 1,057 (70.99%)		
			FEMALE	432 (29.01%)	
DROPPED MEMBERS			NON BINARY	0 (0.00%)	
			PREFER NOT TO ANSWER	0 (0.00%)	
DECEASED	5				
CLUB CANCELLED	0	CLICK HERE FOR CUMULATIVE	TOTAL FAMILY UNIT MEMBERS	226	
OTHER	23	MEMBERSHIP DATA			
TOTAL	28		FAMILY MEMBERS PAYING HALF DUES 114		